400 Series 404A-22G1 Electropak

20.3 kWm @ 1500 rpm

The Perkins® 400 Series engine family continues to set new standards in the compact engine market. Developed alongside customers to fulfill their needs in the generator set, compressor, agricultural and general industrial markets.

These new ElectropaKs provide compact power, from a robust family of 3 and 4 cylinder diesel engines designed to provide economic and durable operation at prime and standby duties, hitting the key power nodes required by the power generation industry.

Powered by your needs

 The 404A-22G1 ElectropaK is a powerful but quiet 2.2 litre naturally aspirated 4-cylinder compact package

Compact, clean, efficient power

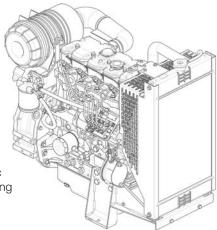
 Design features on the 400D range of ElectropaKs ensures clean rapid starting in all conditions whilst delivering impressive performance with low operating costs in a small, efficient package size

Lower operating costs

- Approved for operation on biodiesel* concentrations of up to 20%
- Oil and filter changes are 500 hours, dependent on load factor
- Engine durability and reliability, the warranty offering and ease of installation combine to drive down the cost of ownership

Product support

With highly trained
Perkins distributors
in thousands of
communities in over
180 countries, you
are never far away
from expert product
knowledge, genuine
parts and a range of
advanced diagnostic
technology for keeping
your engine in peak
condition



Warranties and Service Contracts

We provide one-year warranties for constant speed engines and two-year warranties for variable speed models, as standard. These are supported by multilevel Extended Service Contracts that can be bought additionally

Discover more

www.perkins.com www.tier4air.com www.perkins.com/esc

www.perkins.com/distributor
To find your local distributor

	Engine speed	Type of Operation	Typical Generator Output (Net)		Engine Power				
					Gross		Net		Low Idle
			kVA	kWe	kWm	hp	kWm	hp	
	1500	Prime power	20.3	16.2	18.7	25.1	18.4	24.7	n/a
		Standby power	22.3	17.8	20.6	27.6	20.3	27.2	n/a

The above ratings represent the engine performance capabilities to conditions specified in ISO 8528/1, ISO 3046/1:1986, BS 5514/1. Derating may be required for conditions outside these; consult Perkins Engines Company Limited. Generator powers are typical and are based on typical alternator efficiencies and a power factor (cos) of 0.8.

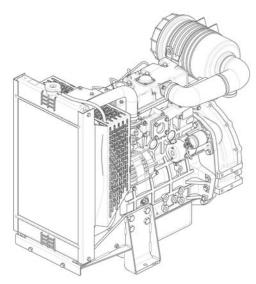
Fuel specification: BS 2869: Part 2 1998 Class A2 or ASTM D975 D2.

Rating Definitions: Prime Power: Power available at variable load in lieu of a main power network. Overload of 10% is permitted for 1 hour in every 12 hours operation. Standby (maximum): Power available at variable load in the event of a main power network failure. No overload is permitted.

400 Series 404A-22G1

ElectropaK

20.3 kWm @ 1500 rpm



Standard electropaK specification

Air inlet

Mounted air filter

Fuel system

- Mechanically governed cassette type fuel injection pump
- Split element fuel filter

Lubrication system

- Wet steel sump with filler and dipstick
- Spin-on full-flow lub oil filter

Cooling system

- Thermostatically-controlled system with belt driven coolant pump and pusher fan
- Mounted radiator, piping and guards

Electrical equipment

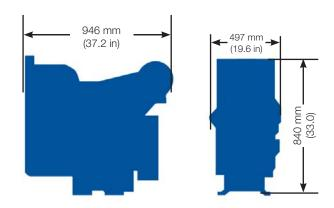
- 12 volt starter motor and 12 volt 15 amp alternator with DC output
- Oil pressure and coolant temperature switches
- 12 volt shut-off solenoid energised to run
- Glow plug cold start aid and heater/starter switch

Flywheel and housing

- 1500 rpm
- High inertia flywheel to SAE J620 Size 190.5 mm (7½ in)
 Heavy
- Flywheel housing SAE 4 Long

Mountings

Front and rear engine mounting bracket



Fuel Consumption						
Fusing Coase	1500 rpm					
Engine Speed	g/kWh	l/hr				
Standby	244	6.1				
Prime power	237	5.3				
75% of prime power	238	4.0				
50% of prime power	258	2.9				

General Data

Number of cultivators
Number of cylinders4
Cylinder arrangementVertical in-line
Cycle4 stroke
Aspiration Naturally aspirated
Combustion systemIndirect injection
Compression ratio
Bore and Stroke
Displacement
Direction of rotationAnti-clockwise viewed on flywheel
Cooling system
Total coolant capacity
Total lubrication system capacity 10.6 litres (2.8 US gals)
Dimensions
Length946 mm (37.2 in)
Width497 mm (19.6 in)
Height840 mm (33.0 in)
Total weight (dry)242 kg (533 lb)
Final weight and dimensions will depend on completed specification.

Optional equipment

Parts book

Option groups

A selection of optional items is available to enable you to prepare a specification precisely matched to your needs.

Photographs are for illustrative purposes only and may not reflect final specification.

All information in this document is substantially correct at time of printing and may be altered subsequently. Publication No.PN2002/06/12 Produced in England ©2012 Perkins Engines Company Limited **Perkins Engines Company Limited**

Peterborough PE1 5FQ United Kingdom Telephone +44 (0)1733 583000 Fax +44 (0)1733 582240

www.perkins.com

